# DAILY COTTON REPORT

11 Jul 2024

- COTTON
- COCUDAKL
- KAPAS

Kedia Stock & Commodities Research Pvt. Ltd.



Research Advisory | White Labelling | Digital Marketing

## DAILY COTTON UPDATE

11 Jul 2024

## **KEDIA** ADVISORY

#### **Cotton Complex**

Commodity	Expiry	Open	High	Low	Close	% Change
COTTONCANDY	31-Jul-24	58000.00	58000.00	58000.00	58000.00	-0.29
	22.1.2.1	0.050.00	0.0 (0.00	0.051.00	0.0/0.00	0.55
COCUDAKL	20-Aug-24	2,959.00	3,069.00	2,951.00	3,060.00	3.55
COCUDAKL	20-Sep-24	3,070.00	3,193.00	3,070.00	3,175.00	3.35
KAPAS	30-Apr-25	1,595.00	1,626.00	1,592.00	1,621.00	1.38


#### **International Rates**

Commodity	Price	Open	High	Low	% Chg
US COTTON	71.17	71.06	71.17	70.97	0.22
ZCE COTTON	14475.00	14385.00	14500.00	14385.00	-0.41
ZCE COTTON YARN	19895.00	19895.00	19895.00	19895.00	-0.10
USDINR	83.56	83.58	83.52	83.55	0.01

Cottoncandy prices settled down by 0.29% at 58000 on expectations of favorable weather boosting supplies from key growing regions. Despite this, the downside was limited due to delayed shipments from the US and Brazil, which triggered demand for Indian cotton from mills in neighboring countries. A firm trend in cottonseed prices is also supporting cotton prices, even as sowing for the kharif 2024 season has begun in the southern states of Karnataka, Telangana, and Andhra Pradesh following the onset of monsoon rains. The trade anticipates an increase in cotton acreage in Telangana, where some chili farmers are likely to switch to cotton due to weak prices for chili. In North India, where cotton planting begins early from mid-April, acreage is expected to drop by about a fourth due to increased pest infestation in recent years and rising labor costs. For the 2024/25 US cotton projections, higher beginning and ending stocks are expected compared to the previous month, while projected production, domestic use, and exports remain unchanged. The 2024/25 season average upland farm price is down 4 cents from the May forecast to 70 cents per pound due to a decline in new-crop cotton futures. Ending stocks are projected to be 400,000 bales higher at 4.1 million, or 28% of use. The global 2024/25 cotton balance sheet shows increased beginning stocks, production, and consumption, with unchanged world trade, leading to projected world ending stocks being 480,000 bales higher than in May at 83.5 million. In Rajkot, a major spot market, the price ended at 27703.5 Rupees, gaining by 0.01 percent. Technically, the market is under long liquidation with a drop in open interest by 0.27% to settle at 369 while prices decreased by 170 rupees. Cottoncandy is getting support at 58000, and a move below this level could test 58000. Resistance is likely to be seen at 58000, and a move above could see prices testing 58000.

Disclaimer: http://bit.ly/2ziDavw





#### **Spot Rates**

Commodity	Location	Price	% Chg
29 mm Cotton	राजकोट	27,703.50	0.01
29 mm Cotton	कादी	27,309.50	-1.55

#### **Open Interest Snapshot**

Commodity	Expiry	% Change	% Oi Change	Oi Status
COTTONCANDY	31-Jul-24	-0.29	-0.27	Long Liquidation

#### **Technical Chart**



#### SELL COTTONCANDY JUL @ 58300 SL 58600 TGT 57900-57600. MCX

Trading Levels								
Commodity Expiry Close R2 R1 PP \$1 \$2								
COTTONCANDY	31-Jul-24	58000.00	58000.00	58000.00	58000.00	58000.00	58000.00	

Disclaimer: http://bit.ly/2ziDavw



#### **Spot Rates**

Commodity	Location	Price	% Chg
Cotton Seed Oilcake	आकोला	2,995.60	1.47
Cotton Seed Oilcake	कादी	3,024.15	-0.51

#### **Open Interest Snapshot**

Commodity	Expiry	% Change	% Oi Change	Oi Status
COCUDAKL	20-Aug-24	3.55	0.44	Fresh Buying
COCUDAKL	20-Sep-24	3.35	0.59	Fresh Buying




#### BUY COCUDAKL AUG @ 3020 SL 2980 TGT 3070-3120. NCDEX

#### **Trading Levels**

Commodity	Expiry	Close	R2	R1	PP	S1	S2
COCUDAKL	20-Aug-24	3,060.00	3145.00	3027.00	3027.00	2985.00	2909.00
COCUDAKL	20-Sep-24	3,175.00	3269.00	3146.00	3146.00	3099.00	3023.00

#### Disclaimer: http://bit.ly/2ziDavw





#### **Spot Rates**

Commodity	Location	Price	% Chg
Kapas	राजकोट	1,507.20	-0.21
Kapas	कादी	1,520.20	1.02

#### **Open Interest Snapshot**

Commodity	Expiry	% Change	% Oi Change	Oi Status
KAPAS	30-Apr-25	1.38	-0.06	Fresh Buying





BUY KAPAS APR @ 1615 SL 1600 TGT 1630-1640. NCDEX

**Trading Levels** 

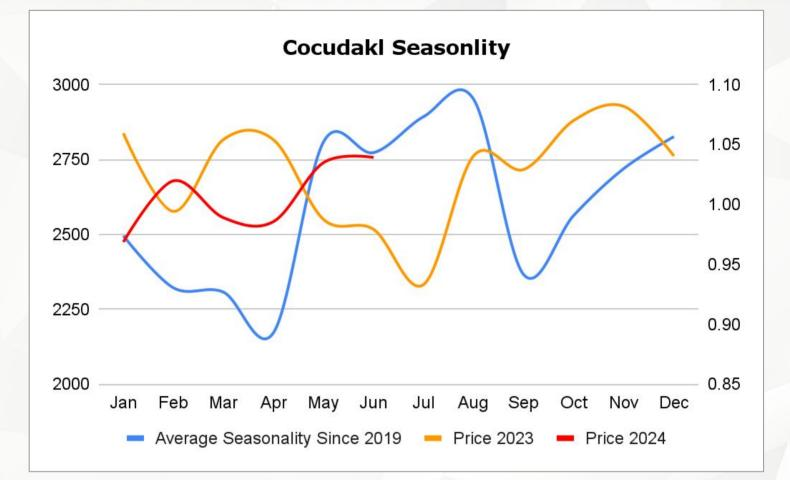
Commodity	Expiry	Close	R2	R1	РР	S1	S2
KAPAS	30-Apr-25	1,621.00	1647.00	1634.00	1613.00	1600.00	1579.00

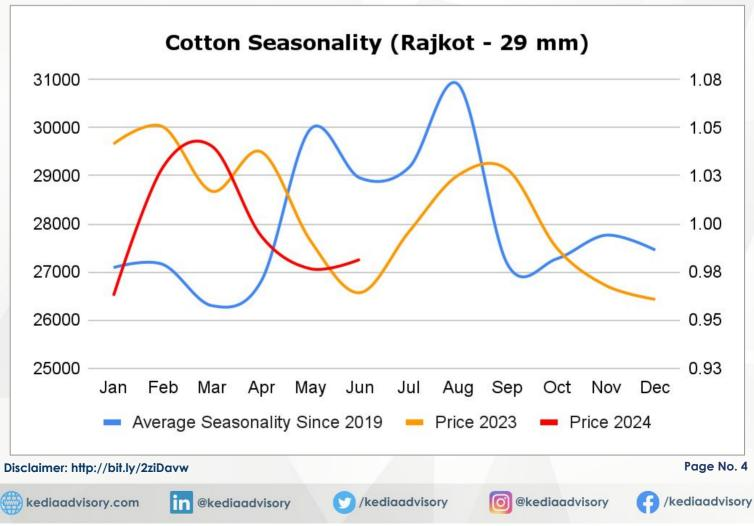




### Seasonality 11 Jul 2024

## KEDIA ADVISORY







DISCLAIMER

This Report is prepared and distributed by Kedia Stocks & Commodities Research Pvt Ltd. Our SEBI REGISTRATION NUMBER - INH000006156. for information purposes only. The recommendations, if any, made herein are expressions of views and/or opinions and should not be deemed or construed to be neither advice for the purpose of purchase or sale through KSCRPL nor any solicitation or offering of any investment /trading opportunity. These information/opinions/ views are not meant to serve as a professional investment guide for the readers. No action is solicited based upon the information provided herein. Recipients of this Report should rely on information/data arising out of their own investigations. Readers are advised to seek independent professional advice and arrive at an informed trading/investment decision before executing any trades or making any investments. This Report has been prepared on the basis of publicly available information, internally developed data and other sources believed by KSCRPL to be reliable. KSCRPL or its directors, employees, affiliates or representatives do not assume any responsibility for or warrant the accuracy, completeness, adequacy and reliability of such information/opinions/ views. While due care has been taken to ensure that the disclosures and opinions given are fair and reasonable, none of the directors, employees, affiliates or representatives of KSCRPL shall be liable for any direct, indirect, special, incidental, consequential, punitive or exemplary damages, including lost profits arising in any way whatsoever from the information/opinions/views contained in this Report. The possession, circulation and/or distribution of this Report may be restricted or regulated in certain jurisdictions by appropriate laws. No action has been or will be taken by KSCRPL in any jurisdiction (other than India), where any action for such purpose (s) is required. Accordingly, this Report shall not be possessed, circulated and/ or distributed in any such country or jurisdiction unless such action is in compliance with all applicable laws and regulations of such country or jurisdiction. KSCRPL requires such a recipient to inform himself about and to observe any restrictions at his own expense, without any liability to KSCRPL. Any dispute arising out of this Report shall be subject to the exclusive jurisdiction of the Courts in India.

## KEDIA ADVISORY

### **KEDIA STOCKS & COMMODITIES RESEARCH PVT LTD**

Mumbai, India SEBI REGISTRATION NUMBER - INH000006156 For more details, please contact: +91 93234 06035 / 96195 51022 Email: info@kediaadvisory.com

Regd.Off.: 1, 2, 3 & 4, 1st Floor, Tulip Bldg, Flower Valley Complex, Khadakpada Circle, Kalyan-(W), Mumbai-421301